



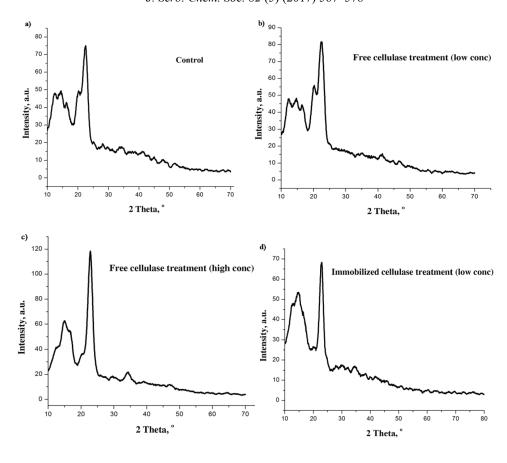
JSCS@tmf.bg.ac.rs • www.shd.org.rs/JSCS Supplementary material

SUPPLEMENTARY MATERIAL TO

Effect of biopolishing on structural degradation and physical properties of cellulose

NISHA SANKARRAJ and GOBI NALLATHAMBI*

Department of Textile Technology, Anna University, Chennai-25, India J. Serb. Chem. Soc. 82 (5) (2017) 567–578



^{*}Corresponding author. E-mail: gobsnn@gmail.com

S237

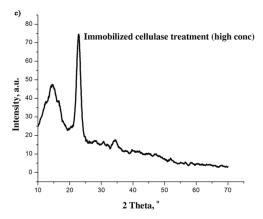


Fig. S-1. XRD spectra of a) Control fabric, b) Fabric treated with 1% concentration of free cellulase, c) Fabric treated with 3% concentration of free cellulase, d) Fabric treated with 1% concentration of immobilized cellulase, and e) Fabric treated with 3% concentration of immobilized cellulase.

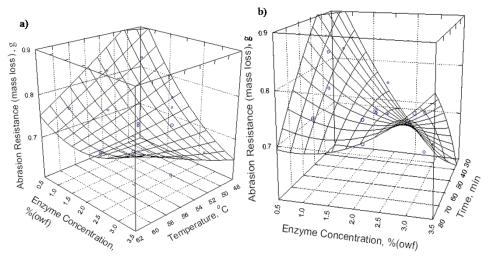


Fig. S-2. a) Effect of free cellulase concentration and temp on abrasion resistance b) Effect of free cellulase concentration and time on abrasion resistance.

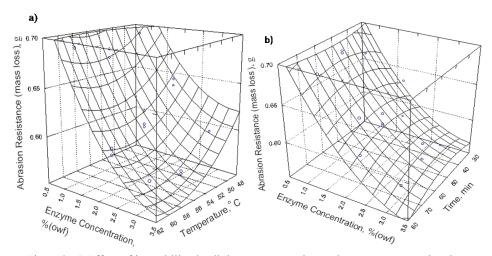


Fig. S-3. a) Effect of immobilized cellulase concentration and temperature on abrasion resistance b) Effect of immobilized cellulase concentration and time on abrasion resistance.

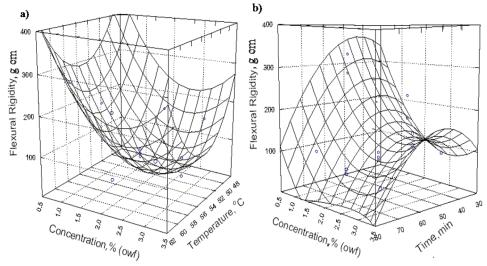


Fig. S-4. a) Effect of free cellulase concentration and temperature on flexural rigidity, b)

Effect of free cellulase concentration and time on flexural rigidity.



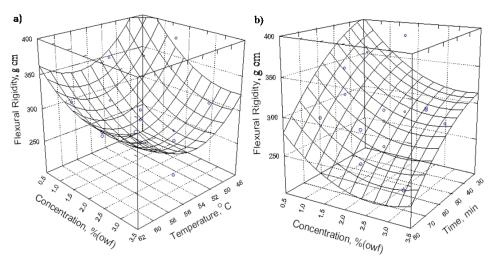


Fig. S-5. a) Effect of immobilized cellulase concentration and temperature on flexural rigidity, b) Effect of immobilized cellulase concentration and time on flexural rigidity.